## Sensor-switched LED indoor light

## **RS 20 S**

EAN 4007841 079734 Article number 079734







3000 K

3000K warm-white



indoor light













Subject to technical modifications











IP44

#### **Function description**

## **Technical specifications**

280 x 110 mm
Yes, STEINEL LED system
Yes
3 years
Potentiometers
No
4007841079734
Indoors
corridor / aisle, changing room, function room / ancillary room, kitchenette, stairwell, WC / washroom, outdoors, Indoors
white
wall, ceiling
Wall, Ceiling, Surface wiring
IK03
IP44
II
10 - 40 °C
Plastic

5	(50 2)
Reach, tangential	Ø 8 m (50 m <sup>2</sup> )
Photo-cell controller	Yes
Transmitter power	< 1 mW
Luminous flux total product	942 lm
Colour temperature	3000 K
Colour variation LED	SDCM3
Lamp	LED cannot be replaced
LED cooling system	Passive Thermo Control
Soft light start	Yes
Continuous light	selectable, 4h
Twilight setting	2 – 2000 lx
Time setting	5 s – 15 Min.
Basic light level function	Yes
Basic light level function time	10/30 min, all night
Twilight setting TEACH	No
Interconnection	Yes
Type of interconnection	Master/master
Interconnection via	Cable
Fuse protection B10	54

## Sensor-switched LED indoor light

# **RS 20 S**

EAN 4007841 079734 Article number 079734



### **Technical specifications**

Cover material	Plastic, opal
Mains power supply	220 – 240 V / 50 – 60 Hz
Power consumption	0,38 W
Mounting height max.	4,00 m
HF-system	5,8 GHz
Detection	also through glass, wood and stud walls
Capability of masking out individual segments	Yes
Electronic scalability	Yes
Mechanical scalability	No
Reach, radial	Ø 8 m (50 m²)

Fuse protection B16	87
Fuse protection C10	90
Fuse protection C16	145
Basic light level function in per cent	10 %
Output	9,4 W
Angle of aperture	160 °
IP-rating, ceiling	IP44

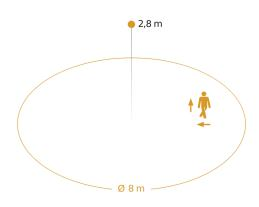
## Sensor-switched LED indoor light

**RS 20 S** 

EAN 4007841 079734 Article number 079734

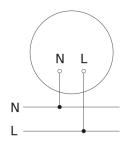


#### **Detection Zone**

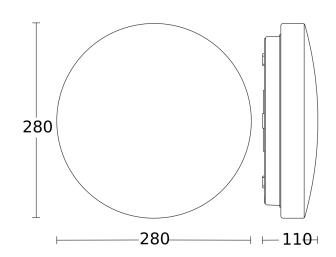


Possible mounting height: 2,00 m - 4,00 m Orange: radial and tangential

## Slave/wireless master interconnection circuit diagram



### **Dimension Drawing**



## Master/master interconnection circuit diagram

